

The slat cores consist of MDF engineered solid wood (ESW) with a decorative finish of either a high quality real wood veneer, melamine, cork or a spray applied paint finish to any RAL colour. The dimensional stability of ESW ensures that there is plenty of freedom in the widths and thicknesses of the slats.

The slats are assembled ex works to create a grill element by means of a metal dowel or multiplex cross-connector. The grill element is simple to install on a T-24 grid for ceiling applications or on a wood frame for wall applications. Naturally, the Grill systems meet the strictest requirements with regard to fire safety and emissions, and the panels can be completely recycled after many years of use.





Great design freedom

ranging from colour stains on the basis of samples to RAL colours. We would be delighted to assist

Dimensions

dimensions. To achieve ideal visibility of the wood slats, the height must be approximately the same element is a deciding factor for the panel length.



: Town hall, Didam, Project The Netherlands

Product : Wood Grill Ceiling -EV Essen

Architect: De Twee Snoeken





Promoting sustainable forest management www.pefc.org

Specifications

Base material 16/19/22/25/30 mm

(B-s1,d0 - EN 13501-1)

also available.

Top layer

Grill element dimensions: 300/450 x 900/2700 mm.

Grill cassette dimensions: 600 x 600 mm

Installation system : by means of metal J or U clip

Acoustic cloth

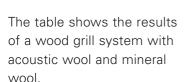
System : ceiling or wall

Acoustics

Acoustic comfort has a great deal of influence on how a room is experienced. Fire-retardant polyester wool is fitted to the grill element in the factory for the absorption of sound energy. This cloth also conceals the engineering and rear structure of the ceiling and prevents building dust. Sound energy is absorbed through the open area between the slats.





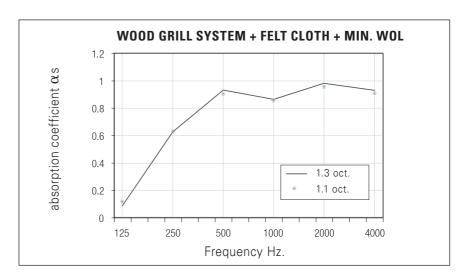


- Slat width 17 mm.
- Slat height 55 mm.
- Intermediate space 44 mm.
- UV polyacrylic varnish finish.
- Soundtex 0.2 mm.
- Polyester wool 3 mm.
- Test method: ISO 354:2003.

 α_{W} 0.85 NRC 0.85







FREQUENCY (HZ)	125	250	500	1000	2000	4000
1/3 octave	0.10	0.44	0.82	0.85	0.93	0.96
	0.14	0.62	0.91	0.85	0.98	0.94
	0.31	0.80	0.91	0.83	0.96	0.86
1/1 octave	0.16	0.62	0.88	0.84	0.96	0.92

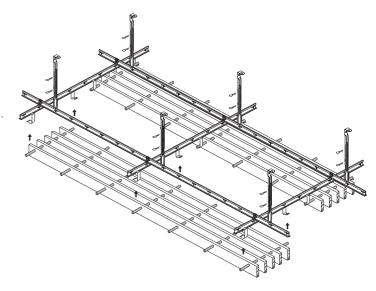


System overview

Wood Grill systems are suitable for ceiling and wall application and are available in three models.

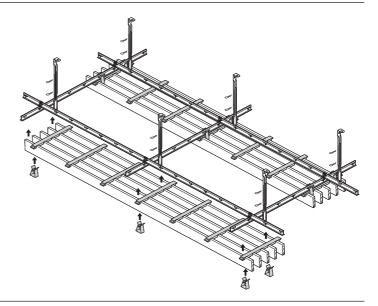
GRILL DOWEL

- Slats connected by a 12 mm black aluminium or steel dowel.
- Suitable for ceilings where access is sporadic.
- Installation by means of metal J- or U-clamp clicked into place from below on a T-24 profile.
- Dimensions: 300/450 x 900/2700 mm.



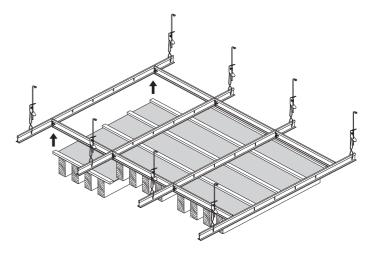
GRILL BACKER

- Milled slats connected to black multiplex cross-connectors with glue and rivets.
- Suitable for walls and ceilings.
- Installation by means of direct attachment to a wood or metal frame.
- The screw method allows each element to be removed individually.
- Particularly suitable for schools and sports halls.
- Dimensions: 300 x 2700 mm.
- Can also be installed in T-24 grid by means of a U-clamp.



GRILL CASSETTES

- Milled slats connected to black multiplex cross-connectors with glue and rivets.
- Installation in a system ceiling consisting of a T-24 grid in a 600 x 600 mm or 1200 x 600 mm panel distribution.
- The prepared cassettes are installed below.
- Each cassette can be individually removed.
- Dimensions: 600 x 600 mm 1200 x 600 mm









Ceilings



Sun Louvres



Façades

Belgium

Bulgaria

Croatia / Slovenia

Czech Republic

Denmark

France

Germany

Greece

Hungary

Italy

The Netherlands

Norway

Poland

Portugal

Romania

Russia

Serbia

Slovakia

Spain

Sweden

Switzerland

Turkey

United Kingdom

Africa

Middle East

Asia

Australia

Latin America

North America

Hunter Douglas Architectural

Piekstraat 2 P.O. Box 5072 - 3008 AB Rotterdam The Netherlands Tel. +31 (0)10 - 486 99 11 Fax +31 (0)10 - 484 79 10 www.hunterdouglasarchitectural.eu